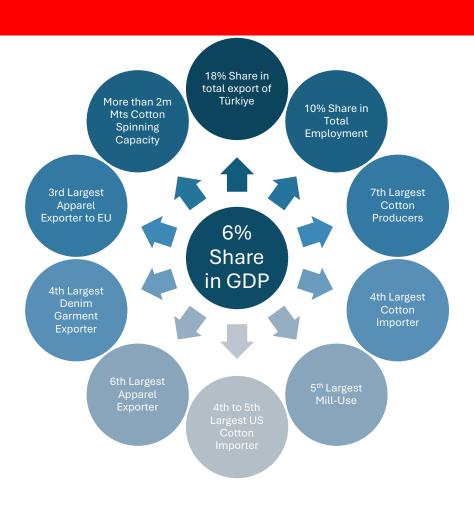
Special Trade Mission 2024 Türkiye



July 2024

Importance of Türkish Textile Industry

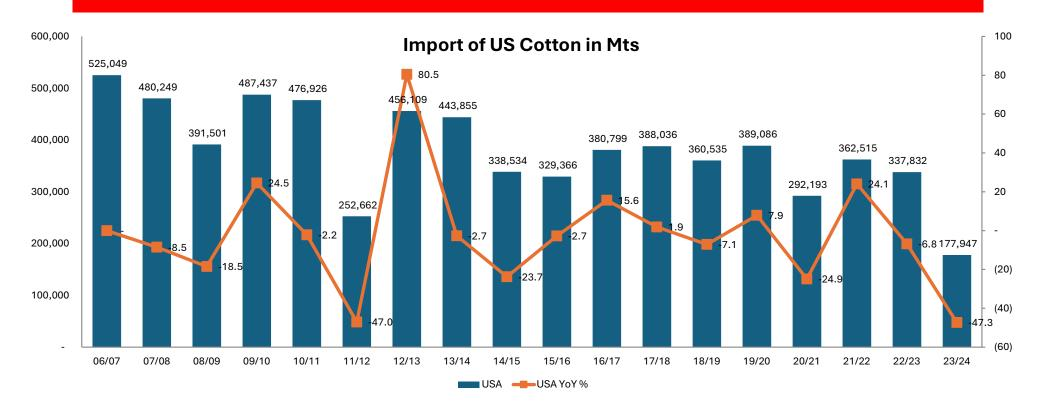


TÜRKİYE S&D NUMBERS

Crop Year/M Bales	Beginning Stocks	Production	Imports	Domestic Use	Exports	Ending Stocks
23-34	2,63	3,20	3,50	6,50	1,40	1,43
24-25	1,43	4,00	4,70	7,50	0,80	1,83

Source: USDA WASDE July'24 Release

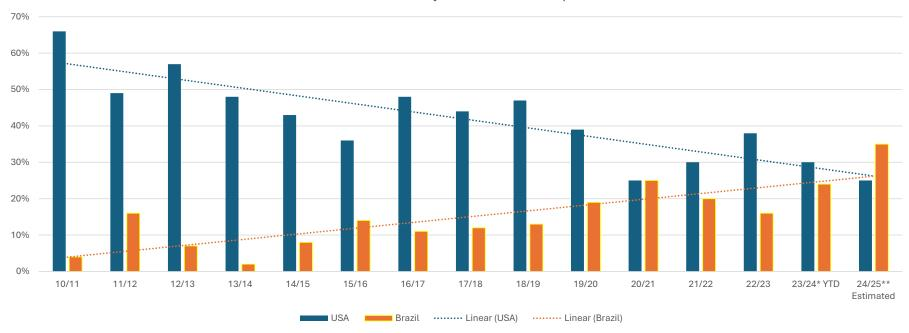
USA – TÜRKİYE COTTON TRADE



Source: Turkish Statistical Institute - Based on Crop Year

USA – TÜRKİYE COTTON TRADE

US vs BRAZIL % Share in Türkiye's Total Cotton Import



Source: Turkish Statistical Institute - Based on Crop Year

CONCERNS AND FEEDBACK FROM INDUSTRY

- Futures market (ICE) Volatility
- Late Shipments, Long Transit Time due to Partial Shipments and Transit Port Delays
- Quality Varience between Form-R and actual delivery
- Bale Packaging Issues (PP Bags Contamination Different materials) – Cotton Fabric Bale Cover would be best option
- Contamination from Farm Level (Especially Plastic Contamination)
- Cargo Rejections due to seed & seed coat fragements (both Upland and Pima)

Source: Turkish Statistical Institute - Based on Crop Year

CONCERNS AND FEEDBACK FROM INDUSTRY

- Short term GSM 102 availability (12 Months tenor only)
- Lack of Farm Level Tracibility (Missing QR Code on PBI)
- Not enough demand to USCTP Yarn or Apperal from Turkish Market
- ❖ BCI US asks premium for BCI bales where Brazil DOES NOT!
- Even if Türkiye is 4th or 5th largest US Cotton buyer depends on crop year, Türkiye is 26th biggest apparel exporter to USA - Need more trade – 100% US Cotton products such as yarn or apparel from Türkiye should be 0% custom duty for US Imports (For example NAFTA agreement)

Special Trade Mission 2024 Türkiye

ON BEHALF OF SPECIAL TRADE MISSION GROUP AND SPINNING INDUSTRY OF TÜRKIYE MANY THANKS FOR YOUR HOSPITALITY AND COOPERATION!